

Pharmacy Options and Security Bits

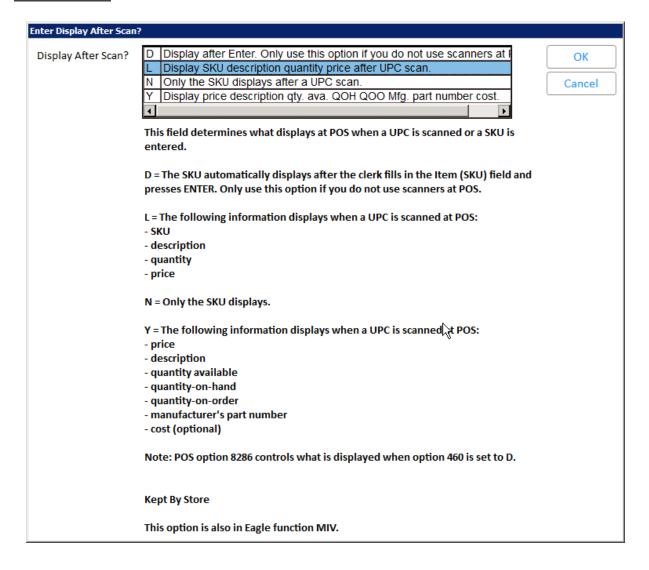
The following Options and Security bits should be reviewed prior to using Eagle Pharmacy.

	ID	SubSystem	Description	Current Value
☑	1334	POS	Pharmacy Controlled Substance Tracking on System	Yes
☑	9171	POS	Pharmacy integration on system	1=Barcode Only
☑	9173	POS	Pharmacy sku	RX
Ø	9180	POS	Pharmacy Prompt Clerk to Ask for Safety Caps	W=Default Ask to Yes
☑	9181	POS	Pharmacy Prompt Clerk to Ask for Pharmacy Consult	X=Default Ask to No
Ø	9183	POS	Pharmacy Note to use for Prescription Pickup Signature	
☑	9189	POS	Consolidate Pharmacy Signatures	No
☑	9190	POS	Pharmacy Note to use for Consolidate Pharmacy Signatures	
☑	9565	POS	Pharmacy Post Drug and Patient Name to POS Transactions	Yes
☑	9771	POS	Pharmacy Filled Prescription Flow	All Together w/Name & Address



1

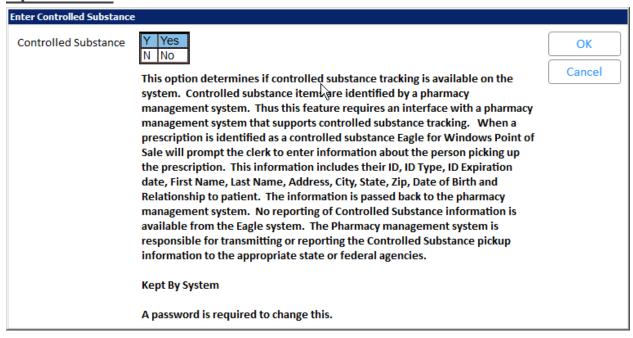




If Option 460 ('Display' After Barcode Scan?) is set to "D", then Will Call functionality at POS will be disabled.

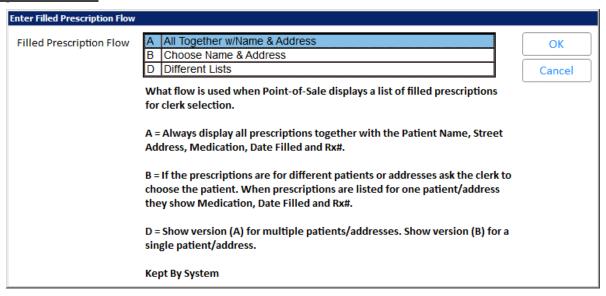






Set this option to YES to enable controlled substance tracking on the system.

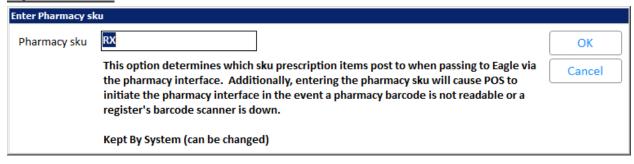
Option 9171



Option 9171 allows you to determine the flow that is used when Point of Sales displays a list of filled prescriptions.



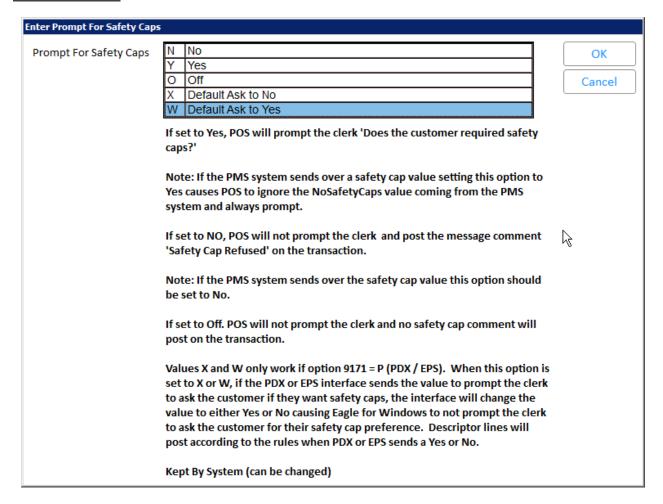




Option 9173 lets you set which abbreviation is used for your Pharmacy SKU. Best Practice is to use RX.

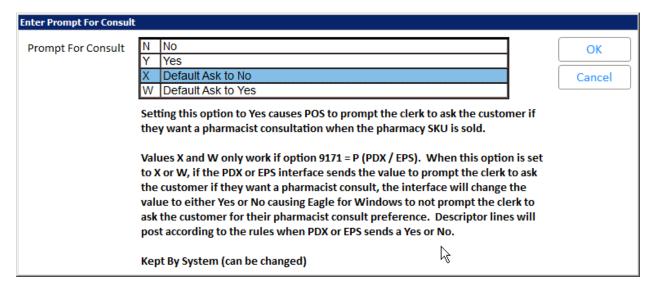






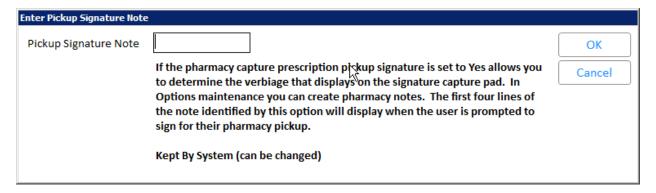
Set this option to Yes to prompt the clerk to ask whether the customer needs safety caps. Best Practice is to set this to W- Default Ask to YES.





Set this option to Yes to prompt the clerk to ask whether the customer needs a pharmacy consultation. Best Practice is to set this to X- Default Ask to NO.

Option 9183

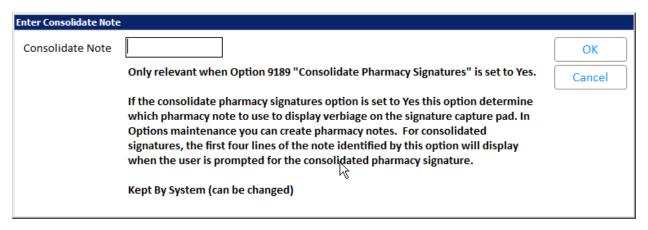


Setting this option to YES allows you to change the verbiage that is displayed on the signature capture pad. The notes that are displayed here can be created in Options Maintenance.



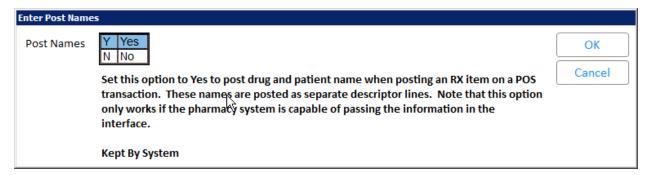
Set this option to YES to allow for consolidated pharmacy signatures.

Option 9190



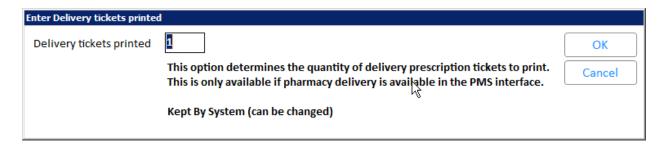
Use this option to direct the Eagle system to the note to be used for Consolidated Pharmacy Signatures.

Option 9565



Set this option to yes to post drug and patient names when posting RX item on Point of Sales Transactions. This option only works if the pharmacy is capable of passing information on the interface.





This option allows you to determine the quantity of delivery prescription tickets to print.



The contents of this document are for informational purposes only and are subject to change without notice. Epicor Software Corporation makes no guarantee, representations or warranties with regard to the enclosed information and specifically disclaims, to the full extent of the law, any applicable implied warranties, such as fitness for a particular purpose, merchantability, satisfactory quality or reasonable skill and care. This document and its contents, including the viewpoints, dates and functional content expressed herein are believed to be accurate as of its date of publication. The usage of any Epicor software shall be pursuant to the applicable end user license agreement and the performance of any consulting services by Epicor personnel shall be pursuant to applicable standard services terms and conditions. Usage of the solution(s) described in this document with other Epicor software or third party products may require the purchase of licenses for such other products. Epicor, the Epicor logo, and are trademarks of Epicor Software Corporation, registered in the United States and other countries. All other marks are owned by their respective owners. Copyright © 2016 Epicor Software Corporation. All rights reserved.

About Epicor

Epicor Software Corporation drives business growth. We provide flexible, industry-specific software that is designed around the needs of our manufacturing, distribution, retail, and service industry customers. More than 40 years of experience with our customers' unique business processes and operational requirements is built into every solution—in the cloud, hosted, or on premises. With a deep understanding of your industry, Epicor solutions spur growth while managing complexity. The result is powerful solutions that free your resources so you can grow your business. For more information, connect with Epicor or visit www.epicor.com.



Corporate Office 804 Las Cimas Parkway Austin, TX 78746

USA

Toll Free: +1.888.448.2636 +1.512.328.2300 +1.512.278.5590

Latin America and Caribbean

Blvd, Antonio L. Rodriguez #1882 Int. 104 Plaza Central, Col. Santa Maria Monterrey, Nuevo Leon, CP 64650

Mexico

+52.81.1551.7100 Phone: Fax: +52 81 1551 7117

Europe, Middle East and Africa

No. 1 The Arena Downshire Way Bracknell, Berkshire RG12 1PU

Phone: +44.1344.468468 Fax: +44.1344.468010

238A Thomson Road #23-06 Novena Square Tower A Singapore 307684

Singapore

Phone: +65.6333.8121 +65.6333.8131

Australia and New Zealand

Suite 2 Level 8. 100 Pacific Highway North Sydney, NSW 2060 Australia

Phone: +61 2 9927 6200 +61.2.9927.6298 Fax: