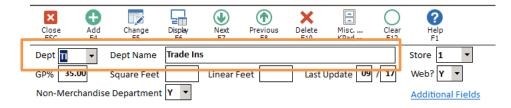


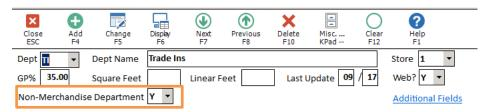
Setting Up A Firearm Trade SKU

This document will walk you through how to set up a Firearm Trade SKU.

1. Start by creating a Trade-In Department in Department Maintenance. Best Practice is to name it TI for Trade-In.



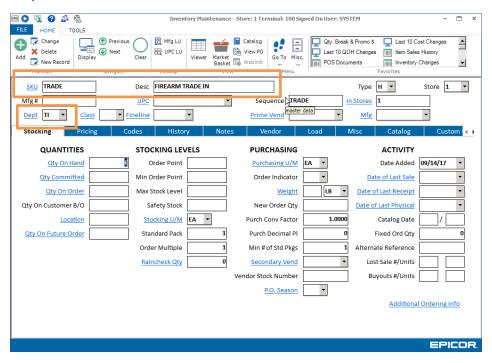
2. Set Non-Merchandise Department to Y and Press Add.



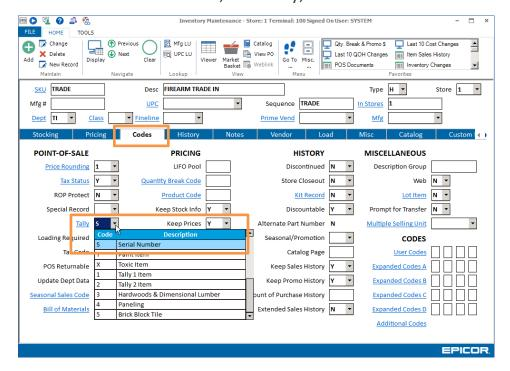




3. Go to Inventory Maintenance and Create a SKU called TRADE. Set its department to TI. Press Add.

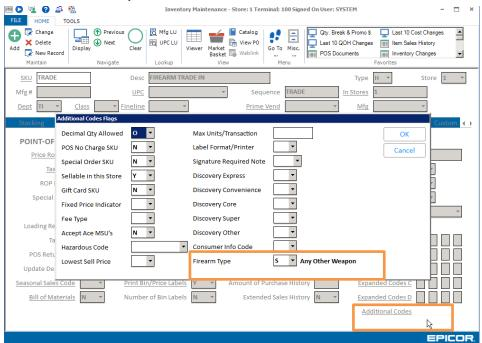


4. Select the Codes tab. Then, for Talley, select S.

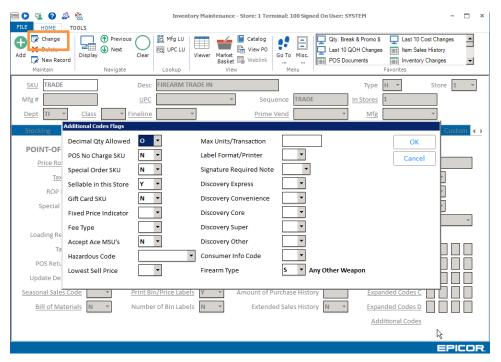




5. Under Additional Codes, select S for Firearm Type. Press OK. Your Trade-In SKU is now ready to use.



6. Select Change from the tool bar. Your Trade-In SKU is now ready to use.



The contents of this document are for informational purposes only and are subject to change without notice. Epicor Software Corporation makes no guarantee, representations or warranties with regard to the enclosed information and specifically disclaims, to the full extent of the law, any applicable implied warranties, such as fitness for a particular purpose, merchantability, satisfactory quality or reasonable skill and care. This document and its contents, including the viewpoints, dates and functional content expressed herein are believed to be accurate as of its date of publication. The usage of any Epicor software shall be pursuant to the applicable end user license agreement and the performance of any consulting services by Epicor personnel shall be pursuant to applicable standard services terms and conditions. Usage of the solution(s) described in this document with other Epicor software or third party products may require the purchase of licenses for such other products. Epicor, the Epicor logo, and are trademarks of Epicor Software Corporation, registered in the United States and other countries. All other marks are owned by their respective owners. Copyright © 2016 Epicor Software Corporation. All rights reserved.

About Epicor

Epicor Software Corporation drives business growth. We provide flexible, industry-specific software that is designed around the needs of our manufacturing, distribution, retail, and service industry customers. More than 40 years of experience with our customers' unique business processes and operational requirements is built into every solution—in the cloud, hosted, or on premises. With a deep understanding of your industry, Epicor solutions spur growth while managing complexity. The result is powerful solutions that free your resources so you can grow your business. For more information, connect with Epicor or visit www.epicor.com.



Corporate Office

804 Las Cimas Parkway Austin, TX 78746 USA

USA

Toll Free: +1.888.448.2636 Direct: +1.512.328.2300

Fax: +1.512.278.5590

Latin America and Caribbean

Blvd. Antonio L. Rodriguez #1882 Int. 104 Plaza Central, Col. Santa Maria Monterrey, Nuevo Leon, CP 64650

Mexico

Phone: +52.81.1551.7100 Fax: +52.81.1551.7117 Europe, Middle East and Africa

No. 1 The Arena Downshire Way Bracknell, Berkshire RG12 1PU United Kingdom

Phone: +44.1344.468468
Fax: +44.1344.468010

Asia 238A Thomson Road #23-06 Novena Square Tower A Singapore 307684

Singapore

Phone: +65.6333.8121 Fax: +65.6333.8131 Australia and New Zealand

Suite 2 Level 8, 100 Pacific Highway North Sydney, NSW 2060

Australia

Phone: +61.2.9927.6200 Fax: +61.2.9927.6298